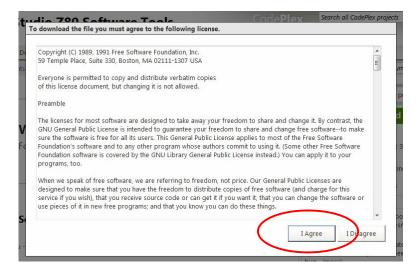
Wabbit TI-84 Plus Silver Edition Emulator Instructions

Go to the following website to download the operating system (OS 2.53 MP): <u>http://education.ti.com/calculators/downloads/US/Software/Detail?id=6014&ref=%2fcalculators%2fdownloads%2fUS%2fSoftware%2fSearch%2fResults%3fcp%3d2%23view-1</u>.

Save the operating system on your computer.

Go to this website <u>http://wabbit.codeplex.com</u>. Download Wabbitemu. You will be asked to agree to the license.



Run Wabbitemu.exe



Select "Create a ROM image using open source software."

1	Wabbitemu ROM Selection		
	This wizard will guide you through running Wab	bitemu foi	r the first time.
	A ROM image is required to emulate TI calculate get a ROM image for Wabbitemu?	ors. How (do you want to
	Browse for a ROM image on my computer		
			Browse
	Copy a ROM image from a real calculator		
	Oreate a ROM image using open source soft	Mare	

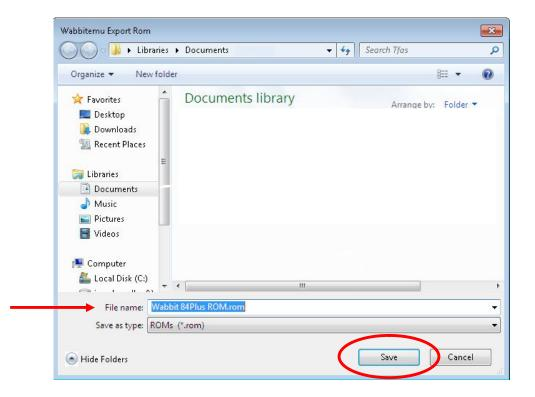
Select Calculator Type TI-84 Plus SE.

Wabbiter	nu Setup		
Calculator	Туре		
What type of c	alculator would you like	to emulate?	
Model			
🔘 П-73	TI-83 Plus	II-84 Plus SE	
🔵 П-82	TI-83 Plus SE	0 TF 85	
🔘 TI-83	O TI-84 Plus	🔘 TI-86	
			~
		Next	Car

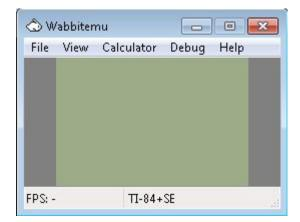
OS Selection – Browse for TI-84 Plus OS file you saved on your computer.

	OS Selection
	A calculator OS file is required in addition to a ROM image to emulate TI calculators. How do you want to obtain an OS for Wabbitemu?
	O Download OS files from TI's website (I agree to TI's terms)
	TI OS version: OS 2,43 👻
-	Browse for OS files on my computer
	H:\Tfas\TI84Plus_OS.8Xu Browse

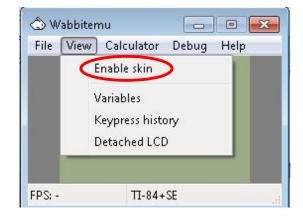
Save as a ROM file (I named mine Wabbit84PlusROM).




The Wabbitemu should appear on your desktop.



From the View Menu, select "Enable skin."



The Wabbitemu appears on your desktop.



Turn On the emulator.



Right click on the white rabbit. Select "Pin this program to the taskbar."

	🖒 Wabbitemu Z80 Emulator	
	- Pin this program to taskbar Close window	
۷ 🔮		

If you are successful, the Wabbitemu Emulator icon changes from a white rabbit to a calculator with rabbit on your taskbar.

Click on the icon to use the emulator.

